

Texas Veterans Commission Grants Portal Negotiation Training Guide



tvc.fluxx.io



Fund for Veterans' Assistance



www.tvc.texas.gov






Table Of Contents

03	<u>Purpose</u>
04	Process
05	Award Email
06	Requests to Edit
13	Submitting Revisions



Purpose

This guide will help TVC Grants Portal applicants access their applications in the Negotiation Card to make edits based on FVA guidance.

- If any part of the submitted application needs to be revised (for example, if the Grantee is awarded an amount other than that requested or the application mischaracterizes or contains unallowable costs), the Awarded Applicant must submit a revised application during post-award negotiations, following the 3rd Quarter Commission Meeting.
- Any element of the awarded application that is outside the scope or allowable expenses for the awarded service category will be removed during negotiations.
- The Agency will provide specific instructions and guidelines during the negotiations period to revise the Grantee's application in TVC's Grants Portal using this Negotiations User Guide.



Login Now:
Username
Password
Sign in

Texas Veterans Commission Grants Portal



Are you a Veteran looking for services? Search for services in your county.

Is your Organization eligible to apply for gran funding? Check Your Organization's eligibility

New to the TVC Grants Portal? Eligible organizations can apply for reimbursement grant funding.

Create an account now

🔩 FLUXX

Privacy Policy Accessibility



Process

The process for approving grants in the TVC Grants Portal system begins with Negotiations. These are edit requests from FVA staff to grantees asking for necessary application revisions. Here are the steps involved:

- 1. FVA staff will add comments on the application to inform the Grantee of required changes to the application ensuring the scope of services and allowable expenses are consistent with Federal, State, and TVC governing policy.
- 2. The Grantee will log into the TVC Grants Portal (fluxx.io).
- 3. The Grantee will make the noted changes, following the instructions in this guide, and re-submit the application for final review in the TVC Grants Portal.
- 4. After final review of negotiated changes, the application will be available for the grantee to review and sign the Notice of Grant Award (NOGA).

This guide will focus solely on the Negotiations Process.

Approval Workflow:



Notice of Grant Award (NOGA) - Grantee Action

Approvals/Edit Requests - TVC Action

Grant Cycle Begins -Monthly PRRs & PRs



Award Email

You should receive an email from grants@tvc.texas.gov congratulating you on your grant award.

1. Negotiations Explained

This email will explain the purpose of the negotiation step and outline the other steps in the process. It will also provide important deadline information and links to assist you with the negotiations.

Before making the changes requested during the negotiations in the online system, it's a good idea to have all of the information you need available. If you have to stop, be sure to save your application before you leave the page.

• • •

Dear < Grantee>

On behalf of the Texas Veterans Commission (TVC), I would like to congratulate you on your 2023-2024 grant award!

To ensure your application meets Federal & State regulations, as well as TVC's grant policies, the Fund for Veterans' Assistance (FVA) Compliance Staff will contact you to initiate negotiations. Negotiations is the opportunity for the grantee to update any information in the grant application - usually related to allowable & unallowable costs in the grant budget. After negotiations are complete, you will sign the Notice of Grant Award (NOGA) which will then be forwarded to the TVC Executive Director for approval and signature.

Be mindful that TVC does not allow expenses prior to the first day of the grant period (July 1st) - so services and operations in support of your approved grant project begin on July 1st. To prepare for Negotiations, please follow this link to review the Negotiations User Guide. A training webinar is scheduled on May 16th, 2023. please click here to register: https://attendee.gotowebinar.com/register/7490186994333396494

The Commission thanks you for your efforts and continued support of Texas Veterans and their families. The FVA staff looks forward to assisting you in the coming weeks and throughout the 2023-2024 Grant Cycle!

Sincerely,

James Bracken Director, Fund for Veterans' Assistance Texas Veterans Commission

Fund for Veterans' Assistance Texas Veterans Commission Austin Texas

https://www.tvc.texas.gov/grants/



Please note the negotiations may be sent back to you more than once. Please be sure to make ALL changes requested by FVA staff.



Requests to Edit

Follow the steps below to access your account in the grants portal and make necessary edits.



Logging in to Your Account

To access the TVC Grants Portal, type tvc.fluxx.io into your browser's URL address bar. In the "Login Now" section, enter your username and password.

If you have forgotten your password, you can click on "Reset or create password" and follow the steps.

Once you are logged in, under the Requests tab, click on "Requests to Edit". The number displayed indicates the number of applications available to edit.



06



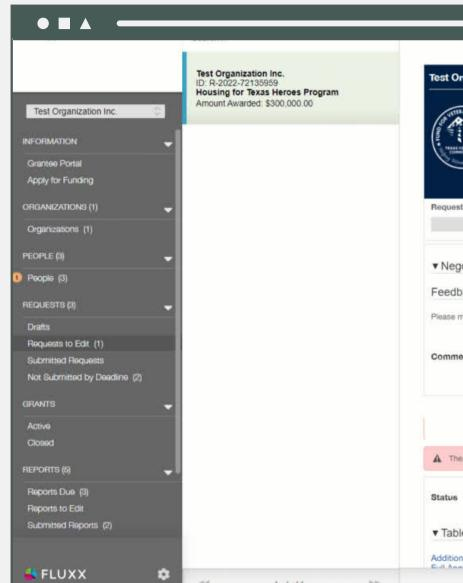
2. Select Application

Select the application to edit by clicking on it. If you applied for two programs, both will be displayed.

The Request Workflow Status shows the application is in Negotiations - Sent Back.



Under the Negotiations dropdown, the Feedback section will display the comments to the applicant. Review the comments to determine what action needs to be taken.



In this example, the budgeted amount is not equal to the awarded amount, so the budget needs to be adjusted - in this case, reduced from \$500,000 to \$300,000. You can see the amounts listed in the heading.

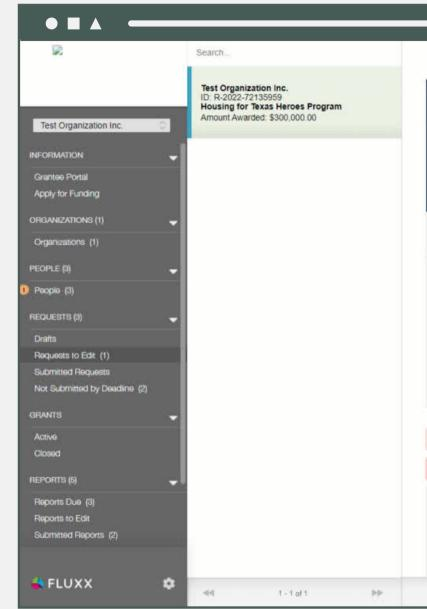
ganization Inc.			
AND VERSION	ID: R-2022-72135959 VCSO: No	Start Date: 2023-07-01 End Date: 2024-06-30	
TIBANS ()	Housing for Texas Heroes Program	Submission Deadline: 2022-1	2-05
ue II	Amount Awarded: \$300,000.00 Budgeted Amount: \$500,000.00		
t Status			
	Negotiations - Sent Back	2000	
otiations			
a alt			
ack			
	all required files before resubmitting application.		
	all required files before resubmitting application.		
nake sure to upload a	all required files before resubmitting application.		
nake sure to upload a	all required files before resubmitting application.		
	all required files before resubmitting application.		
nake sure to upload a	all required files before resubmitting application.		
nake sure to upload a	all required files before resubmitting application.		
nake sure to upload a			
nake sure to upload a	all required files before resubmitting application.		
nake sure to upload a			
nake sure to upload a			
nake sure to upload a	unt is not equal to the awarded amount - please adjust your budget		
nake sure to upload a	unt is not equal to the awarded amount - please adjust your budget		
nake sure to upload a ents for TVC:	unt is not equal to the awarded amount - please adjust your budget Sent Back for Revisions		

$\equiv \emptyset$

4. Edit Application

For your application to move forward in the process, you must make the requested changes. To do so, click on "Edit". This will allow you to make necessary changes to various sections of your application.

In this example, the next step is to click on "Budget Tables" in the Table of Contents tab. This will take you to the Budget Tables section of your application, where you can make adjustments as needed.



Be careful not to make non-negotiated changes! These changes are tracked, and any non-negotiated changes will result in the application being put into request to change status again. This could cause delays in the process. MAKE ONLY THE REQUESTED CHANGES!

			Edit
Test Organization Inc.			
A VITERANS ALL	ID: R-2022-72135959	Start Date: 2023-07-01	
Comm.	VCSO: No	End Date: 2024-06-30	
Convention of	Housing for Texas Heroes Program Amount Awarded: \$300,000.00	Submission Deadline: 2022-12-05	
	Budgeted Amount: \$500,000.00		
Request Status			
	Negotiations - Sent Back	7000	
 Negotiations 			
Feedback			
Please make sure to upload all required	files before resubmitting application.		
Comments for TVC:			
A The total budgeted amount is not	equal to the awarded amount - please adjust your budget		
Status	Sent Back for Revisions		
 Table of Contents 			
Additional Organization Information			
		[Submit Revisions



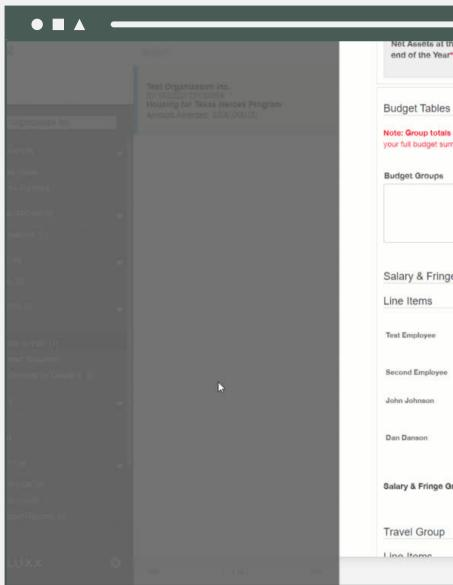
4.1 Adding details to budgeted expenses

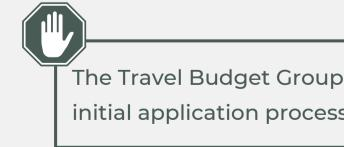
During Negotiations, the Grantee will be required to add details for all Budget Group budgeted expenses to explain the use of requested funds.

The following **Budget Group Expenses** require details:

- Salary
- Fringe
- Supply
- Direct Client Services
- Other Direct Costs
- Indirect Costs

For example, in the Salary details for an Intake Coordinator, you would write something like: "Reviews all eligibility documents, meets with client, and sets appointments." If you make any changes to the original amounts, be sure to also include that note in the details section.





le	\$200,000.00			
will n nmary		pplication is save	d/refreshed. Please press Save to view updated totals, or	press Save & Close to preview
			> Salary & Fringe Group Travel Group Supplies Group	
			 Direct Client Services Group Other Direct Cost Group 	
			Indirect Cost Group	
e Gr	quo			
				Đ
		\$78,750.00	Details: Reduced from 100% to 75% or \$78,750	Edit
		\$25,250,00	Detaile	Edit
		\$26,250.00	Details	Edit
		\$46,000.00	Details: Reduced from 100% to 50%	Con
		\$51,500.00	Details: Reduced from 100% to 50%	Edit
roup	fotal:	\$202,50	0.00	
			Cancel	Save and Close

The Travel Budget Group does not require details since during the initial application process, these details were provided.

	Net Assets at the end of the Year*			
	Budget Tables			
		v until application is saved.	/refreshed. Please press Save to view updated totals, or press Save &	Close to preview
	Budget Groups		Salary & Fringe Group Travel Group Supplies Group Direct Client Services Group Other Direct Cost Group	
	Salary & Fringe Group		Indirect Cost Group	
	Line Items			\oplus
	Test Employee	\$105,000.00	Details: test	Edit
	Second Employee	\$78,750.00	Details:	Edit
	John Johnson Dan Danson	\$#2,000.00 \$103,000.00	Details: Put in details here Details: Enter details here - mention adding employee	Edit
	Salary & Fringe Group Total:	\$378,750.	00	
	Travel Gr			
	Line Items			۲
			Cancel Save Sa	ve and Close

Always add a note explaining what was adjusted in that line
item (in addition to the details explaining the item itself).
Remember to click "Save" for that item, but note that the new
group total won't be reflected until you refresh the page or click
"Save" or "Save and Close" at the bottom of the page.
If you click "Save and Close", you will be taken out of edit mode
and will need to click "Edit" again when ready to move on.



4.2 Adjusting Budget Tables

In this example, the Salary/Fringe, Travel, and Other Direct Costs Groups need to be reduced to meet the scope of the project.

Click on the "Edit" buttons to the right of each individual line items to make the changes.

In this case, the salaries are being reduced by changing the percentage of time worked on the TVC Grant. The first employee is being reduced from 100% to 75%, the second is reduced from 100% to 25%, and the other two are reduced from 100% to 50%. A note is added to each line to explain the adjusted salary details and adjustments to Fringe are made.

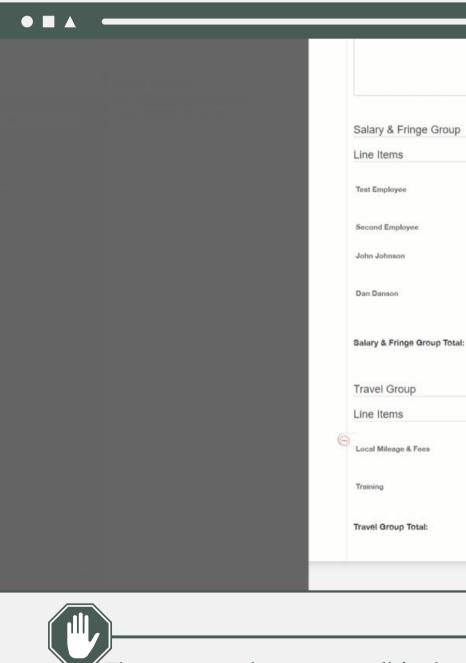
Click on "Save" for each line item.

To see the new total budget, scroll to the bottom of the page to "Total Budget" or click on the "Top" button to quickly scroll to the header. There you will see if the awarded amount and budgeted amount match.

If they still do not, you will see the same warning indicating the mismatch. You may also see a new warning saying the budget needs to be rounded to the nearest \$5,000, so keep that in mind when making your adjustments.

In this example, in the Travel Group section, the number of miles is being reduced and the appropriate notes are being made. In Other Direct Costs Group, printing items are being reduced and adjusted to meet the \$5,000 warning. Appropriate notes are made.

Click "Save" to see the new total. The budget now matches the awarded amount and the warnings are gone. Click "Save and Close" to save your work. The revised application is now ready to be sent back to FVA.



These examples are not all-inclusive. You may need to make changes to different sections that are more appropriate for your situation.

	Salary & Fringe Group Travel Group Supplies Group Direct Client Services Group Other Direct Cost Group Indirect Cost Group	
	\oplus	
	Details: Reduced from 100% to 76% or \$78,750	
\$26,250.00	Details: Reduced from 75% to 25%	
	Details: Reduced from 100% to Edit 50%	
	Details: Reduced from 100% to 80%	
l: \$202,500.00		
	•	
\$20,000.00	Details: add note about why this was changed	
\$50,000.00	Details: test Edit	
\$70,000.00		
	Cancel Save and Close Save	



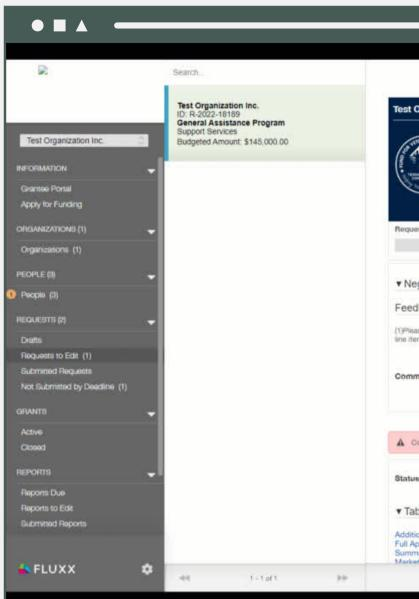
4.3 Comments Warning

You may see a warning that says "Comments must be added to every line of your budget in order to resubmit your application."

This means there is a line item somewhere in your application that does not have comments in it. You must ensure you add those comments while editing your application and before you attempt to submit your revisions.

Click on "Edit" to the right of each line item to make the changes.

These comments should clearly indicate the changes you have made to that line item.



Let FVA staff know immediately if there have been any changes to your Organization's contact information. They will make these changes for you.

		Edit	3
Organization Inc.			
TERMAN PROPERTY	ID: FF-2022-18189 VCSO: No	Start Date: 2023-07-01 End Date: 2024-06-30	
	General Assistance Program	Submission Deadline: 2022-12-05	
	Support Services		
	Budgeted Amount: \$145,000.00		
est Status			
ine a company	Negotistions - Sent Back	None (2200)	
	An		
egotiations			
dback			
ase check and make sure em	the Organization contact information is up to date. (2)Please adjust	the budget amount to amount awarded. Include narratives to	or each
ments for TVC:			
Comments must be added	d to every line of your budget in order to resubmit your application		
16	Sent Back for Revisions		
bla of Contents			
able of Contents			
tional Organization Inform	mation		
Application mary of Services etino and Outreach			
		Submit Rev	sions



Submitting Revisions

Once all adjustments have been made, you must submit your revisions to FVA.

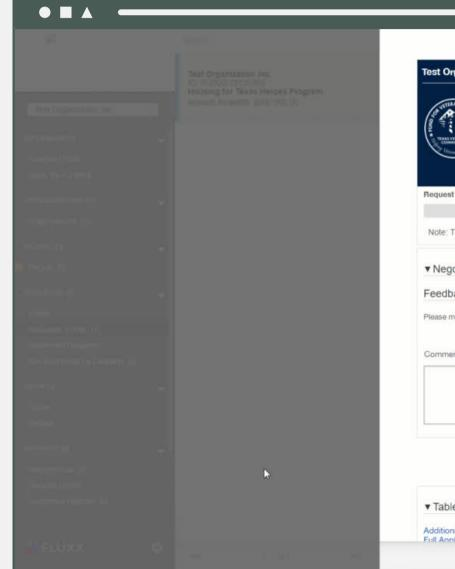


1. Submit Revisions

Click "Submit Revisions". Click on "OK" to confirm you are ready to submit the changes.

The message "Grant request was successfully updated" will display. Refresh the page to see that no Requests to Edit show up (or have been reduced if you have two) and Submitted Requests now indicates the change. The Request Status now shows Negotiation Process.

Grantee actions are complete at this point.



Before you return the negotiated application back to FVA, be sure to add a comment at the top of the application under the FVA Negotiations Comments. indicating all negotiated changes have been made and all note details for all Budget Group Expenses have been included.

8	ID: R-2022-72135969	Start Date: 2023-07-01	
Carl No.	VCSO: No	End Date: 2024-06-30	
<i>!</i> /	Housing for Texas Heroes Program	Submission Deadline: 2022-12-06	5
<u>e</u>	Amount Awarded: \$300,000.00 Budgeted Amount: \$300,000.00		
us			
	Negotiations - Sent Back	50100	
ure to upload all	required files before resubmitting application.		
ontents	nation		

13

TEXAS VETERANS COMMISSION

